Vinda International Holdings Limited



(Incorporated in the Cayman Islands with limited liability)

(Stock code: 3331)

2017Q3 Results Investor Presentation



Financial Highlights



(HK\$M)	9M2017	9M2016	YOY
Revenue	9,674	8,688	+11.3%
Organic growth	8.2%	12.0%	
Gross profit	2,935	2,726	+7.7%
Gross margin	30.3%	31.4%	-1.1pps
Operating profit	759	746	+1.8%
Operating margin	7.8%	8.6%	-0.8pps
EBITDA	1,353	1,239	+9.2%
EBITDA margin	14.0%	14.3%	-0.3pps

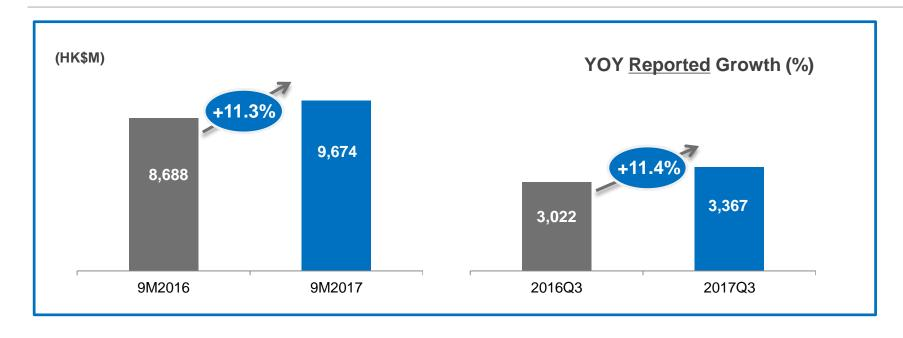
3Q2017	3Q2016	YOY
3,367	3,022	+11.4%
11.0%	7.4%	
1,009	954	+5.8%
30.0%	31.6%	-1.6pps
250	231	+8.2%
7.4%	7.7%	-0.3pps
460	409	+12.5%
13.7%	13.5%	+0.2pps

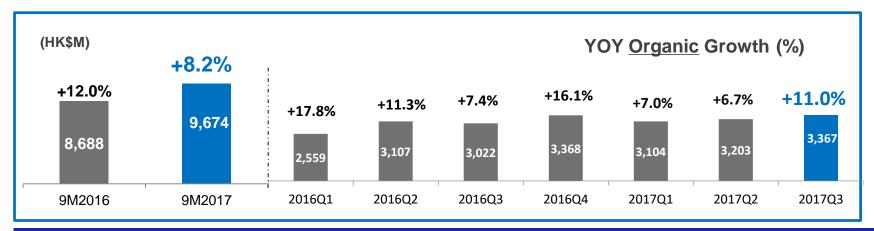
(HK\$M)	9M2017	9M2016
Total foreign exchange gain/ (loss)	(17)	(18)

3Q2017	3Q2016
5	(4)

Revenue

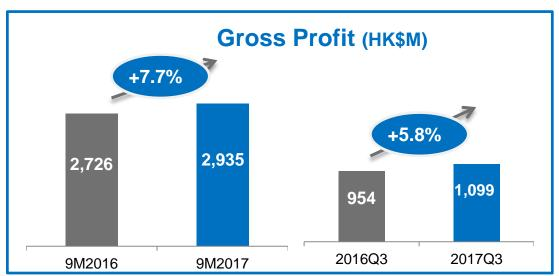


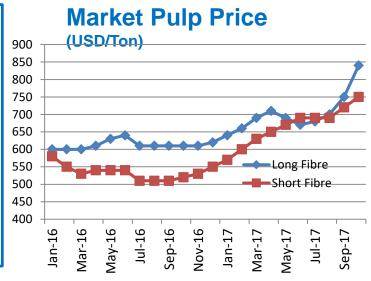


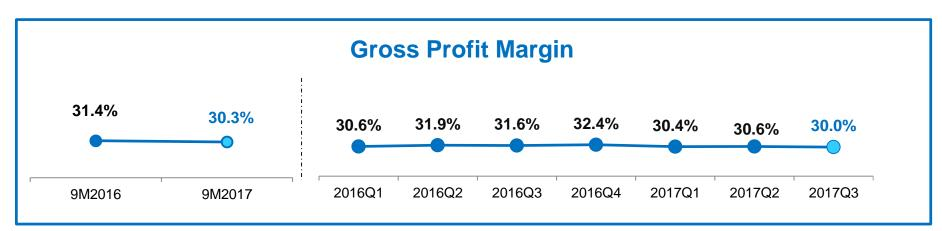


Gross Profit



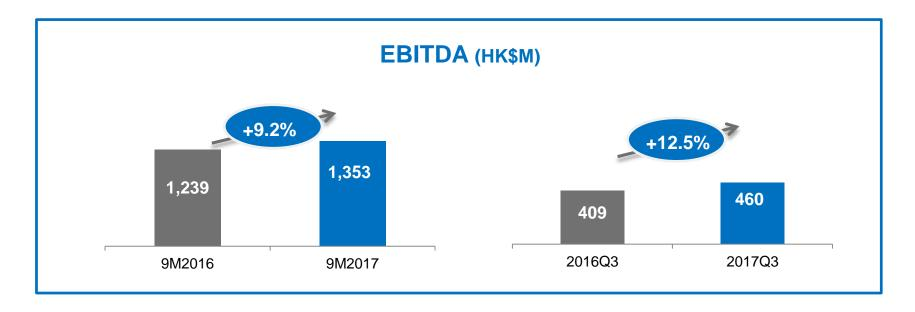


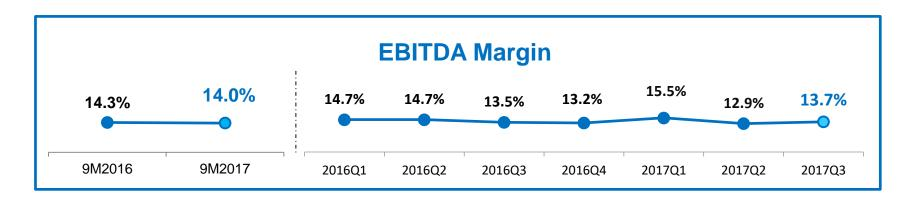




EBITDA

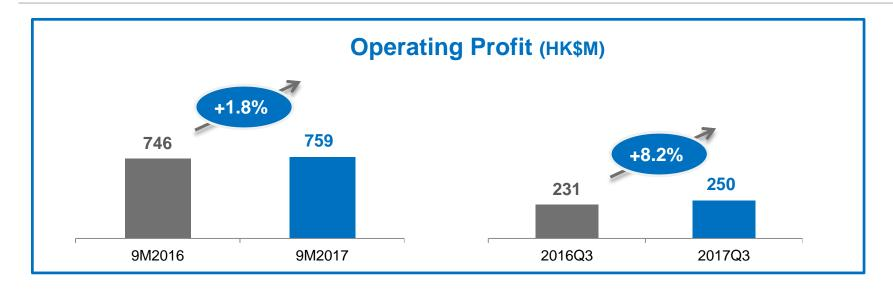


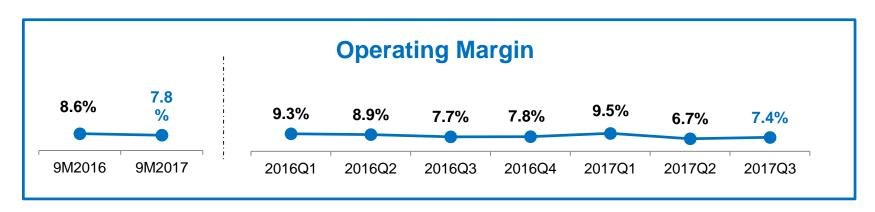




Operating Profit

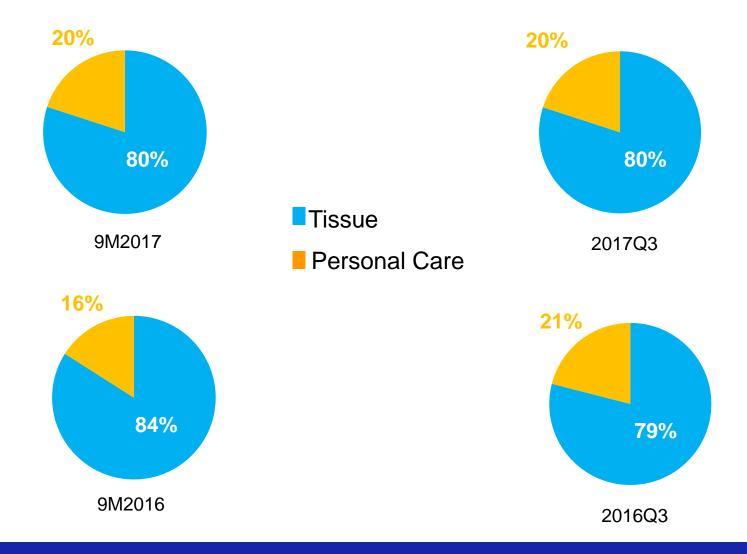






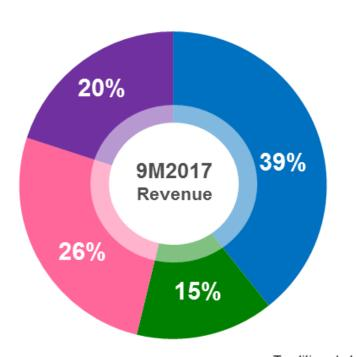


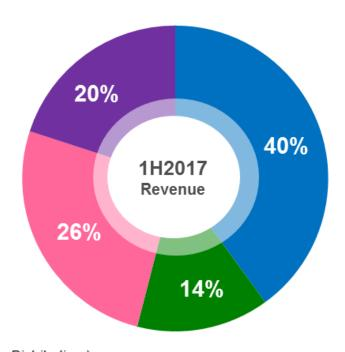




Revenue by Channel







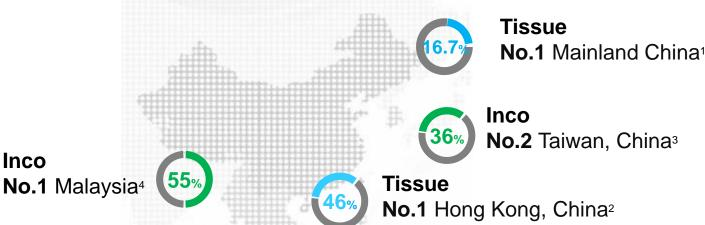
- Traditional channels (i.e. Distributiors)
- ■B2B (i.e. Corporate clients)
- Key accounts (i.e. Hypermarkets, Supermarkets)
- E-Commerce



Leading Market Positions



Market share by region



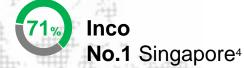
Baby No.1 Malaysia⁵

Inco



Fempro No.1 Malaysia⁶







Tissue Incontinence **Feminine Baby**

Note:

- Kartar Worldpanel, value share for the period 1-9, 2017
- Nielsen, MAT value Sep 2017
- Nielsen, volume share MAT Sep 2017
- Internal estimates, value share 2016
- Kantar Worldpanel, value share YTD Sep 2017
- Kantar Worldpanel, value share YTD Sep 2017
- Nielsen, volume share YTD Sep 2017

Disclaimer



Information contained in our presentation is intended solely for your personal reference and is strictly confidential. Such information is subject to change without notice, its accuracy is not guaranteed and it may not contain all material information concerning the company and/or its business. We make no representation or warranty, express or implied, regarding, and assumes no responsibility or liability for, the fairness, accuracy, correctness or completeness of, or any errors or omissions in, any information or opinions contained herein.

In addition, the information contains projections and forward-looking statements that reflect the Company's current views with respect to future events and financial performance. These views are based on current assumptions which are subject to various risks and which may change over time. No assurance can be given that future events will occur, that projections will be achieved, or that the company's assumptions are correct. Actual results may differ materially from those projected. It is not the intention to provide, and you may not rely on this presentation as providing, a complete or comprehensive analysis of the Company's financial or trading position or prospects.

This presentation does not constitute an offer or invitation to purchase or subscribe for any shares and no part of it shall form the basis of or be relied upon in connection with any contract, commitment or investment decision in relation thereto.



Thank You

Healthy Lifestyle
Starts with Vinda

