Vinda International Holdings Limited



(Incorporated in the Cayman Islands with limited liability)

(Stock code: 3331)

2018Q1 Results Investor Presentation



Financial Highlights

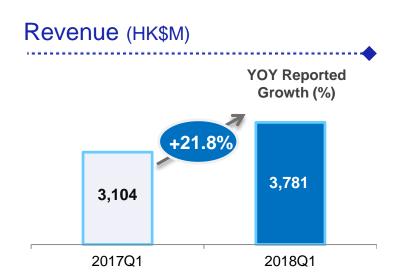


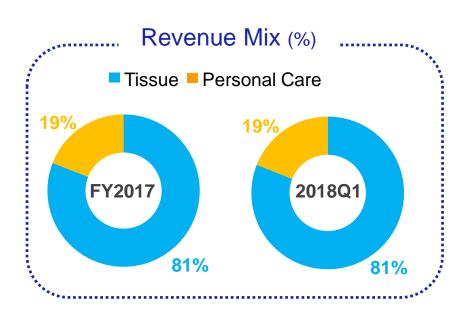
(HK\$M)	2018Q1	2017Q4	2017Q1	YOY
Revenue	3,781	3,812	3,104	+21.8%
Organic growth	+11.7% ¹	+9.1% ¹	+7.0%2	
Gross profit	1,077	1,065	945	+14.0%
Gross margin	28.5%	27.9%	30.4%	-1.9ppts
Operating profit	331	224	293	+12.8%
Operating margin	8.8%	5.9%	9.5%	-0.7ppts
EBITDA	570	449	480	+18.8%
EBITDA margin	15.1%	11.8%	15.5%	-0.4ppt

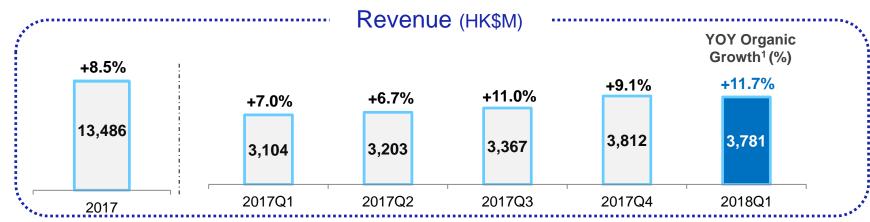
Items Affecting Comparability (HK\$M)	2018Q1	2017Q4	2017Q1	
Total foreign exchange gain/ (loss)	7	(10)	(6)	

Revenue



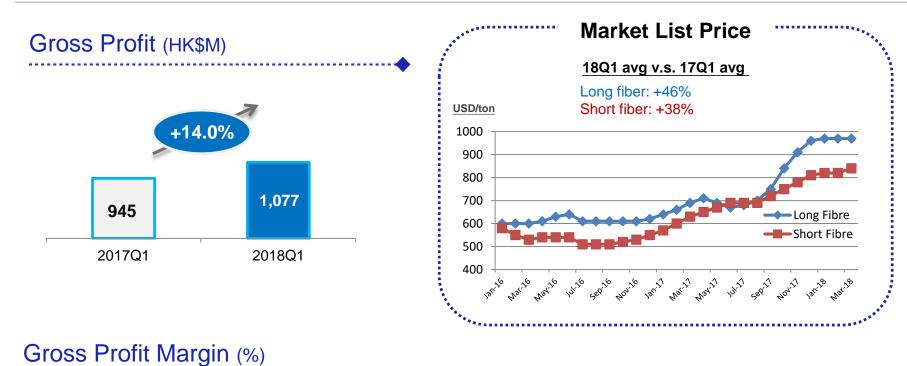


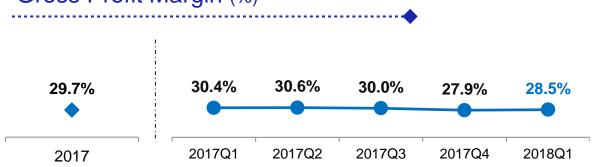




Gross Profit







- Successful price hike
- Product portfolio improvement
- Active cost saving programme

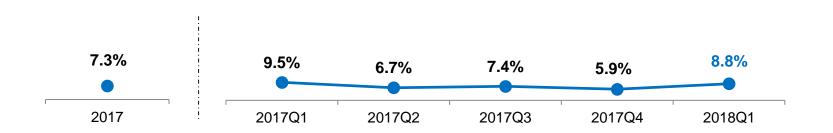
Operating Profit





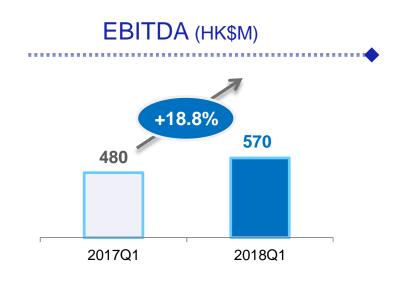
- Good control over administrative expense
- Effective management in selling & marketing expense

Operating Profit Margin (%)

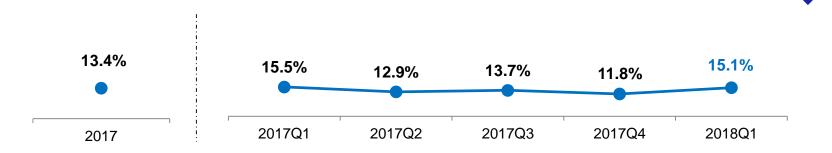


EBITDA



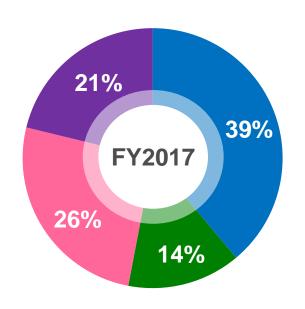


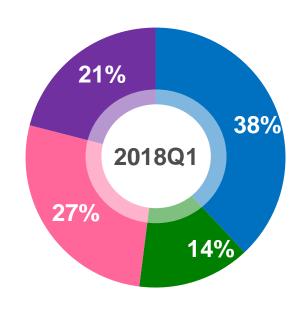
EBITDA Margin (%)



Revenue by Channel







- Traditional channels (i.e. Distributiors)
- B2B (i.e. Corporate clients)
- Key accounts (i.e. Hypermarkets, Supermarkets)
- ■E-Commerce



Leading Market Positions



Market share by region

Tissue
No.1 Mainland China

Inco
No.2 Taiwan, China³

Tissue
No.1 Hong Kong, China²



Baby No.1 Malaysia⁵

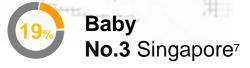


Fempro No.1 Malaysia⁶





Inco
No.1 Singapore⁴





Note:

- Nielsen, value share MAT Mar 2018
- Nielsen, value share MAT Mar 2018
- Nielsen, volume share YTD Mar 2018
- Internal estimates, value share 2016
- 5. Kantar Worldpanel, value share MAT 25 Mar 2018
- Kantar Worldpanel, value share YTD 25 Mar 2018
- 7. Nielsen, volume share YTD Mar 2018

Disclaimer



Information contained in our presentation is intended solely for your personal reference and is strictly confidential. Such information is subject to change without notice, its accuracy is not guaranteed and it may not contain all material information concerning the company and/or its business. We make no representation or warranty, express or implied, regarding, and assumes no responsibility or liability for, the fairness, accuracy, correctness or completeness of, or any errors or omissions in, any information or opinions contained herein.

In addition, the information contains projections and forward-looking statements that reflect the Company's current views with respect to future events and financial performance. These views are based on current assumptions which are subject to various risks and which may change over time. No assurance can be given that future events will occur, that projections will be achieved, or that the company's assumptions are correct. Actual results may differ materially from those projected. It is not the intention to provide, and you may not rely on this presentation as providing, a complete or comprehensive analysis of the Company's financial or trading position or prospects.

This presentation does not constitute an offer or invitation to purchase or subscribe for any shares and no part of it shall form the basis of or be relied upon in connection with any contract, commitment or investment decision in relation thereto.



Thank You

Healthy Lifestyle
Starts with Vinda