# **Vinda International Holdings Limited**



(Incorporated in the Cayman Islands with limited liability)

(Stock code: 3331)

#### 2017Q1 Results Investor Presentation





## **Financial Highlights**

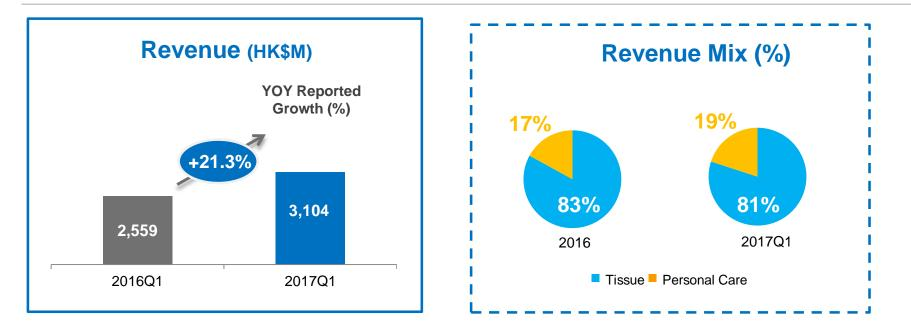


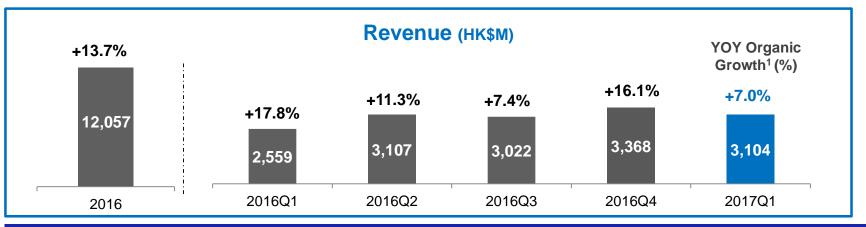
| (НК\$М)          | 2017Q1      | 2016Q1 | YOY     |
|------------------|-------------|--------|---------|
| Revenue          | 3,104       | 2,559  | +21.3%  |
| Organic growth   |             |        | +7.0%1  |
| Gross profit     | 945         | 782    | +20.8%  |
| Gross margin     | 30.4%       | 30.6%  | -0.2pps |
| Operating profit | 293         | 238    | +23.2%  |
| Operating margin | <b>9.5%</b> | 9.3%   | +0.2pps |
| EBITDA           | 480         | 375    | 27.9%   |
| EBITDA margin    | 15.5%       | 14.7%  | +0.8pps |

| Items Affecting Comparability (HK\$M) | 2017Q1 | 2016Q1 |
|---------------------------------------|--------|--------|
| Total foreign exchange gain/ (loss)   | (6)    | 5      |

#### Revenue



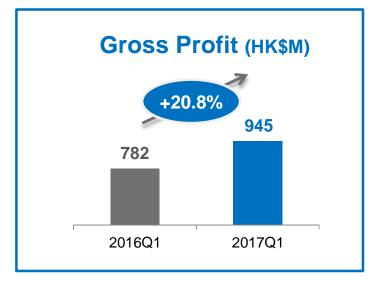


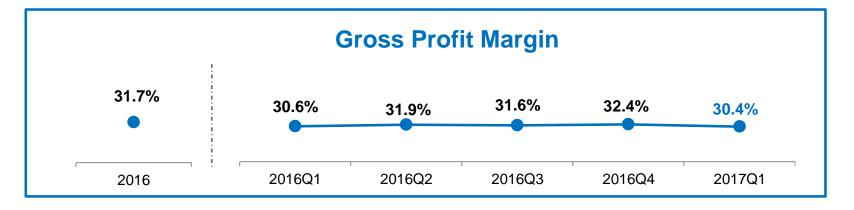


<sup>1</sup> Excluding acquisition and exchange rate effects

#### **Gross Profit**

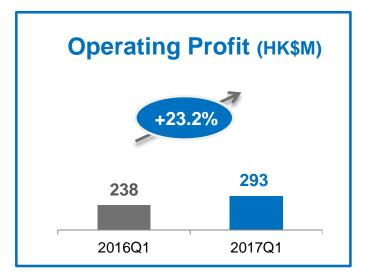


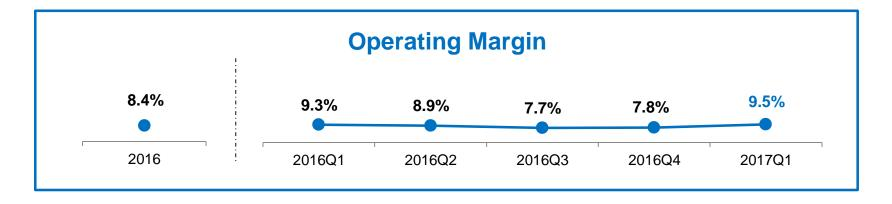




## **Operating Profit**

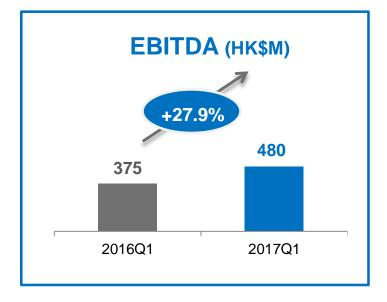


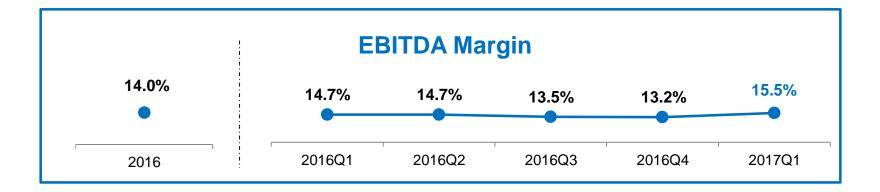








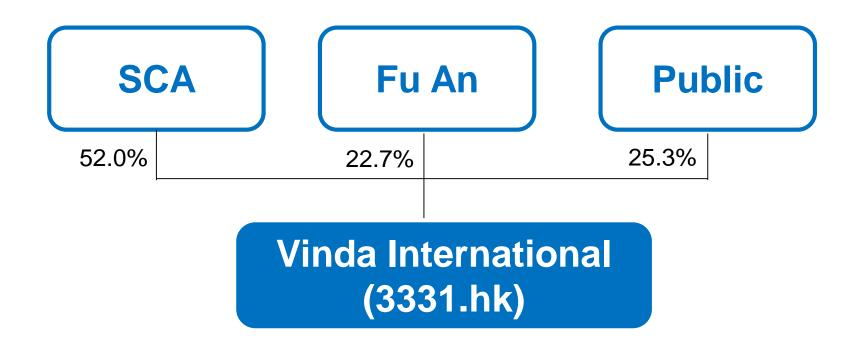




### **Shareholding Structure**



Shareholding structure as at 31 March 2017, following the completion of Sanjiang transaction:



## **Disclaimer**



Information contained in our presentation is intended solely for your personal reference and is strictly confidential. Such information is subject to change without notice, its accuracy is not guaranteed and it may not contain all material information concerning the company and/or its business. We make no representation or warranty, express or implied, regarding, and assumes no responsibility or liability for, the fairness, accuracy, correctness or completeness of, or any errors or omissions in, any information or opinions contained herein.

In addition, the information contains projections and forward-looking statements that reflect the Company's current views with respect to future events and financial performance. These views are based on current assumptions which are subject to various risks and which may change over time. No assurance can be given that future events will occur, that projections will be achieved, or that the company's assumptions are correct. Actual results may differ materially from those projected. It is not the intention to provide, and you may not rely on this presentation as providing, a complete or comprehensive analysis of the Company's financial or trading position or prospects.

This presentation does not constitute an offer or invitation to purchase or subscribe for any shares and no part of it shall form the basis of or be relied upon in connection with any contract, commitment or investment decision in relation thereto.



# **Thank You**



